



CB16 / CBH16

Brazed Plate Heat Exchanger

General information

Alfa Laval introduced its first brazed plate heat exchanger (BHE) in 1977 and has since continuously developed and optimized its performance and reliability.

Brazing the stainless steel plates together eliminates the need for gaskets and thick frame plates. The brazing material seals and holds the plates together at the contact points ensuring optimal heat transfer efficiency and pressure resistance. The plate design guarantees the longest possible life.

The design options of the brazed heat exchanger are extensive. Different plate patterns are available for various duties and performance specifications. You can choose a standard configuration BHE, or a unit designed according to your own specific needs. The choice is entirely yours.

Typical applications

- HVAC heating/cooling
- Refrigerant applications
- Industrial cooling/heating
- Oil cooling

Working principles

The heating surface consists of thin corrugated metal plates stacked on top of each other. Channels are formed between the plates and corner ports are arranged so that the two media flow through alternate channels, usually in countercurrent flow for the most efficient heat transfer process.

Standard design

The plate pack is covered by cover plates. Connections are located in the front or rear cover plate. To improve the heat transfer design, the channel plates are corrugated.

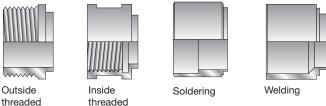


Particulars required for quotation

To enable Alfa Laval's representative to make a specific quotation, specify the following particulars in your enquiry:

- required flow rates or heat load
- temperature program
- physical properties of liquids in question
- desired working pressure
- maximum permitted pressure drop

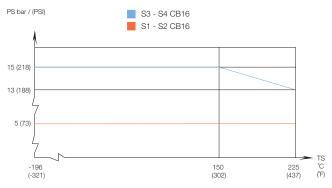
Examples of connections*



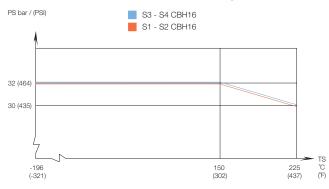
* More connections are available on request



CB16 - PED approval pressure/temperature graph*



CBH16 - PED approval pressure/temperature graph*



* For exact values please contact your Alfa Laval representative.

Standard dimension and weight*

CB16

A measure mm	=	7 + (n x 2.16) ± 2%
A measure inch	=	0.28 + (nx 0.085) ± 2%
Weight** kg	=	0.138 + (n x 0.04)
Weight** Ib	=	0.30 + (n + 0.088)

CBH16

=	8 + (n x 2.16) ± 2%
=	0.31 + (nx 0.085) ± 2%
=	0.267 + (n x 0.04)
=	0.59 + (n + 0.088)
	=

** excluding connections (n = number of plates)

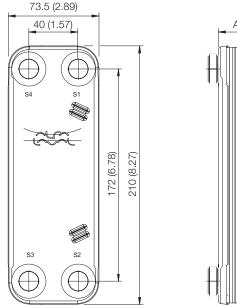
Standard data

Min. working temperature	see graph
Max. working temperature	see graph
Min. working pressure	Vacuum
Max. working pressure	see graph
Volume per channel H, litres (ga)	0.0232 (0.0061)
Volume per channel A, litres (ga)	0.0248 (0.0066) / 0.0192 (0.0051)
Max particle size mm (inch)	1.1 (0.04)
Max flowrate m ³ /h (gpm)*	3.6 (15.9)
Min no of plates	4
Max no of plates	60

* Water at 5 m/s (16.4 ft/s) (connection velosity)

Standard materials

Stainless steel
Stainless steel
Stainless steel
Copper





PCT00148EN 1010

How to contact Alfa Laval Up-to-date Alfa Laval contact details for all countries are always available on our website at www.alfalaval.com.

Alfa Laval reserves the right to change specifications without prior notification.



GIA-S d.o.o., Industrijska cesta 5, 1290 Grosuplje, Slovenija Telefon: +386 1 7865 300, Telefax: +386 1 7863 568, info@gia.si, www.giaflex.com